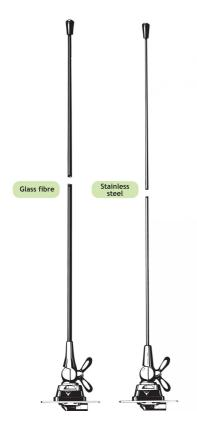
ML 2-Z

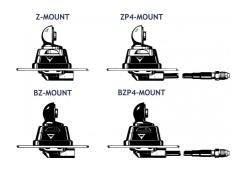
¼ λ Mobile Antenna for the 80 MHz Band

DESCRIPTION

- Sturdy, general-purpose $1\!\!/_4$ λ antenna in professional quality.
- Available with glass fiber or stainless steel whip.
- Stainless steel Z-mount with ball-joint and wing screw whip-fastening system
- Available with bright or black-chromed metal parts (mount and whip):
 - ML 2-Z...: Bright version
 - ML 2-BZ...: Black version
- Simple mounting exclusively with access from the outside.
 Models with roof thickness from 2 mm to 7.5 mm mounting from the inside.
- Choice between two connection principles: Z-mount:
 - FME-connection (supplied without cable).
 - ZP4-mount: Permanently attached 4 m cable terminated with FMEconnector.







ORDERING DESIGNATIONS

TYPE WHIP GLASS FIBER	PRODUCT NO.	TYPE WHIP STAINLESS STEEL	PRODUCT NO.	MOUNT
ML 2-Z	130000639	ML 2-ZR	130000643	Z-mount with FME-system BRIGHT
ML 2-BZ	130000638	ML 2-BZR	130000650	BZ-mount with FME-system BLACK
ML 2-ZP4	130000642	ML 2-ZP4R	130000646	ZP4-mount with 4 m cable and FME-connector BRIGHT
ML 2-BZP4	130000641	ML 2-BZP4R	130000648	BZP4-mount with 4 m cable and FME-connector BLACK

SPECIFICATIONS

SPECIFICATIONS				
ELECTRICAL				
MODEL	ML 2-Z			
ANTENNA TYPE	¼ λ mobile whip antenna			
FREQUENCY	Tunable by cutting within: 6688 MHz (Also applicable: 88175 MHz)			
IMPEDANCE	Nom. 50 Ω			
POLARIZATION	Vertical			
GAIN	0 dB (acc. to EIA RS-329-1)			
BANDWIDTH	≥ 8 MHz @ SWR ≤ 2.0			
SWR	≤ 1.3 @ f. res.			
MAX. POWER	250 W			
MECHANICAL				
MATERIALS	Whip: Conical glass fiber or stainless steel Chromed brass Mount: Chromed brass Weather- and shockproof plastics Stainless steel			
RECOMMENDED INSTALLATION TORQUE	7.5 ± 1 Nm			
COLOUR	Black or bright, see above			
HEIGHT	Approx. 1.1 m			
WEIGHT	Z-version: Approx. 170 g ZP4-version: Approx. 330 g			
MOUNTING	ø21 mm dia. hole (For roof thickness 2 mm up to 7.5 mm mounting hole should be ø22 mm dia.)			
ROOF THICKNESS	Max. 2.0 mm (Models up to 7.5 mm on request)			

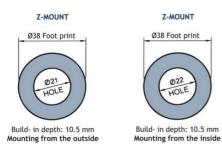


INSTALLATION

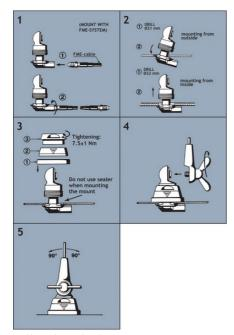
This antenna is supplied with type Z-mount. The whip is fastened to the mount by means of our standard ball-joint and wing screw system. The adjustable ball-joint ensures that the whip can always be mounted in a vertical position independent of the angle of the installation spot.

The Z-mount is particularly well suited for mounting on car-roofs because of its ability to be installed exclusively with access from the outside. The Z-Mount for roof thickness from 2 mm to 7.5 mm must be mounted from the inside. However, the antenna can be installed anywhere on the car, as the Z-mount is equally well suited for mounting on e.g. trunk or wing.

1. INSTALLATION DIMENSIONS



2. INSTALLATION STEPS

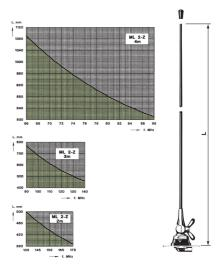


Do not use sealer on rubber gasket or other places.


3. TUNING

The antenna should always be tuned using an SWR-meter. The cutting diagrams below serve as a guide for this procedure.

GLASS FIBRE WHIP



STAINLESS STEEL WHIP





 $\ensuremath{\mathsf{PROCOM}}$ A/S reserve the right to amend specifications without prior notice.

18/04/11

